## QEI Exec BoxCharts™

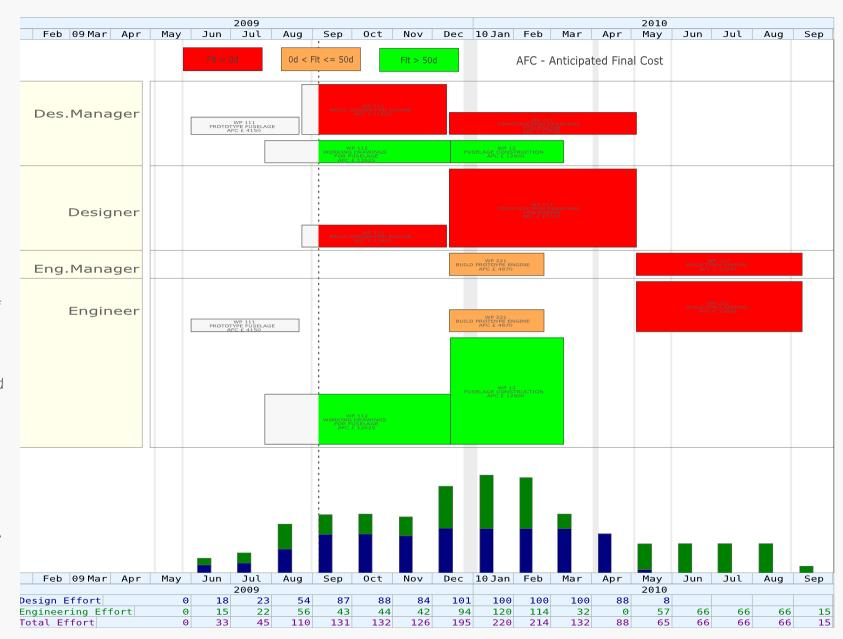
Still struggling to get Gantt charts to produce the right views for you?

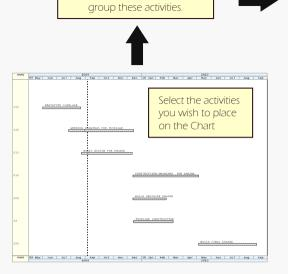
## Then consider QEI Exec BoxCharts™ as an alternative.

For some applications traditional Gantt charts are sufficient. However, if you need to break down actvities by zone, code values, resource types or WBS/OBS then you need BoxCharts<sup>TM</sup>.

This is available as an additional module that integrates with your existing QEI Exec system.

The example shown give you some idea of the capabilities – please contact us for further information





Choose how you wish to

## **Technical Details**

Seamless integration with your existing QEI Exec system, allowing Oracle Primavera data to be displayed as BoxCharts.

All standard Gantt chart functions available in BoxChart views

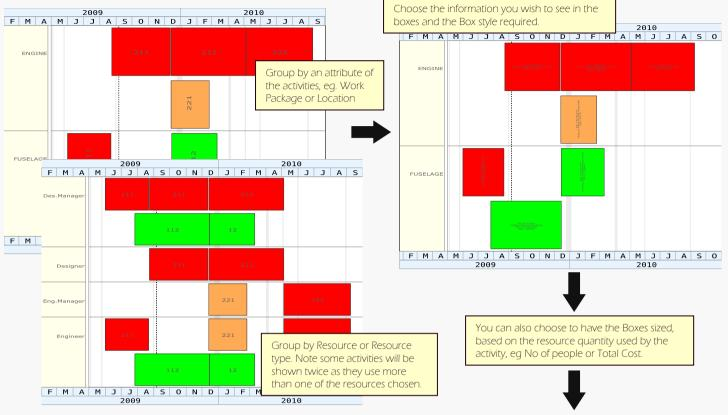
BoxChart Module License provides BoxChart functionality to all Licensed users.

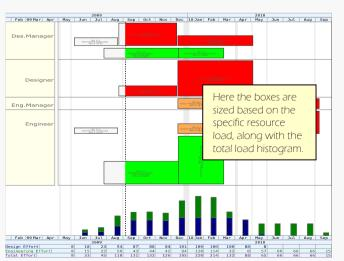
## **For Further Information**

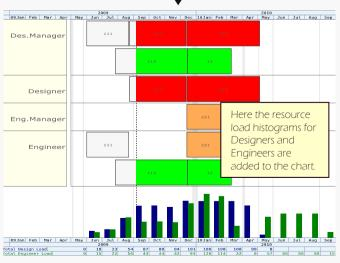
PCF Ltd, 41 Marlowes, Hemel Hempstead Hertfordshire HP1 1LD, UK

Tel: (+44) 1442 355100 Fax: (+44) 1442 355001 http://www.pcfltd.co.uk









Copyright © 2010 PCF Ltd. Last revised 19/01/2010. All trademarks and registered trademarks are the property of their respective owners.